### Online Lab Preparation

Terry Sturtevant

Wilfrid Laurier University

May 23, 2017

Introductory electronics lab has no manual

 Introductory electronics lab has no manual Lab instructions are on web page

- Introductory electronics lab has no manual Lab instructions are on web page
- ullet Originally each lab began with 5 o 20 minutes of introduction

- Introductory electronics lab has no manual Lab instructions are on web page
- Originally each lab began with 5  $\rightarrow$  20 minutes of introduction
- Lab information started as web pages

- Introductory electronics lab has no manual Lab instructions are on web page
- ullet Originally each lab began with 5 o 20 minutes of introduction
- Lab information started as web pages
  For presentation in the lab, information was adapted into slide shows

- Introductory electronics lab has no manual Lab instructions are on web page
- ullet Originally each lab began with 5 o 20 minutes of introduction
- Lab information started as web pages
  For presentation in the lab, information was adapted into slide shows
- Eventually (2011) I started doing "screencasts";
  i.e. videos of the slide shows with voice-over

- Introductory electronics lab has no manual Lab instructions are on web page
- ullet Originally each lab began with 5 o 20 minutes of introduction
- Lab information started as web pages
  For presentation in the lab, information was adapted into slide shows
- Eventually (2011) I started doing "screencasts";
  i.e. videos of the slide shows with voice-over
- In the lab students would read documents or watch videos as they work

 Later, I encouraged students to read documents or watch videos before lab (2012)

- Later, I encouraged students to read documents or watch videos before lab (2012)
- Then (2013) I had students do a MyLS quiz on the videos or documents before the lab

- Later, I encouraged students to read documents or watch videos before lab (2012)
- Then (2013) I had students do a MyLS quiz on the videos or documents before the lab
- Now I no longer go through introductory material in lab

All lab sections get the same introduction

- All lab sections get the same introduction
- Everyone gets a good view

- All lab sections get the same introduction
- Everyone gets a good view
- More lab time is available for lab tasks

- All lab sections get the same introduction
- Everyone gets a good view
- More lab time is available for lab tasks
- People coming in late don't miss the introduction

- All lab sections get the same introduction
- Everyone gets a good view
- More lab time is available for lab tasks
- People coming in late don't miss the introduction
- It avoids me getting bored

- All lab sections get the same introduction
- Everyone gets a good view
- More lab time is available for lab tasks
- People coming in late don't miss the introduction
- It avoids me getting bored
  (This year I have 11 lab sections)

- All lab sections get the same introduction
- Everyone gets a good view
- More lab time is available for lab tasks
- People coming in late don't miss the introduction
- It avoids me getting bored (This year I have 11 lab sections)
- Students can review the introduction as much as they want

- All lab sections get the same introduction
- Everyone gets a good view
- More lab time is available for lab tasks
- People coming in late don't miss the introduction
- It avoids me getting bored
  (This year I have 11 lab sections)
- Students can review the introduction as much as they want
- Once it's done correctly, it can be fine for years

- All lab sections get the same introduction
- Everyone gets a good view
- More lab time is available for lab tasks
- People coming in late don't miss the introduction
- It avoids me getting bored (This year I have 11 lab sections)
- Students can review the introduction as much as they want
- Once it's done correctly, it can be fine for years
  (Each year I only revise the ones that have problems)

Before the lab, students

Before the lab, students

Read online document(s) or watch online video(s)

#### Before the lab, students

Read online document(s) or watch online video(s)
 (Most videos are screencasts of text documents)

#### Before the lab, students

- Read online document(s) or watch online video(s)(Most videos are screencasts of text documents)
- ② Answer quiz questions on MyLearningSpace

#### Before the lab, students

- Read online document(s) or watch online video(s)(Most videos are screencasts of text documents)
- ② Answer quiz questions on MyLearningSpace
- Repeat as necessary (up to 3 quiz attempts)

#### Before the lab, students

- Read online document(s) or watch online video(s)
  (Most videos are screencasts of text documents)
- ② Answer quiz questions on MyLearningSpace
- Repeat as necessary (up to 3 quiz attempts)

Note: The quiz is typically open for a couple of days

• At least 75% do each quiz

 At least 75% do each quiz (typically over 80%)

- At least 75% do each quiz (typically over 80%)
- Quiz averages are over 85%

- At least 75% do each quiz (typically over 80%)
- Quiz averages are over 85%
- From surveys,

- At least 75% do each quiz (typically over 80%)
- Quiz averages are over 85%
- From surveys,40% prefer text documents

#### Results

- At least 75% do each quiz (typically over 80%)
- Quiz averages are over 85%
- From surveys,40% prefer text documents20% prefer videos

#### Results

- At least 75% do each quiz (typically over 80%)
- Quiz averages are over 85%
- From surveys,
  - 40% prefer text documents
  - 20% prefer videos
  - 40% say preference depends on the topic

• In each section, I track:

In each section, I track:
 When the first group finishes

In each section, I track:
 When the first group finishes
 When the last group finishes

In each section, I track:
 When the first group finishes
 When the last group finishes
 When the 2<sup>nd</sup> last group finishes

In each section, I track:
 When the first group finishes
 When the last group finishes
 When the 2<sup>nd</sup> last group finishes
 There can be a very slow group in some sections

From years of tracking,

# Lab completion

In each section, I track:
 When the first group finishes
 When the last group finishes
 When the 2<sup>nd</sup> last group finishes
 There can be a very slow group in some sections

In each section, I track:
 When the first group finishes
 When the last group finishes
 When the 2<sup>nd</sup> last group finishes
 There can be a very slow group in some sections

 From years of tracking,
 The last group usually takes 2 to 2.5 times as long as the first group

group

In each section, I track:
 When the first group finishes
 When the last group finishes
 When the 2<sup>nd</sup> last group finishes

There can be a very slow group in some sections

From years of tracking,
 The last group usually takes 2 to 2.5 times as long as the first

For labs that everyone can complete, the first group should be done in about 1/2 the time

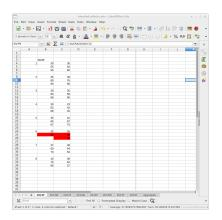
group

In each section, I track:
 When the first group finishes
 When the last group finishes
 When the 2<sup>nd</sup> last group finishes

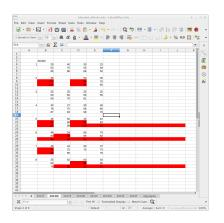
There can be a very slow group in some sections

From years of tracking,
 The last group usually takes 2 to 2.5 times as long as the first

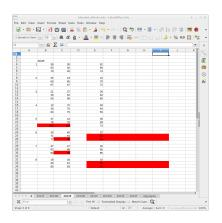
For labs that everyone can complete, the first group should be done in about 1/2 the time



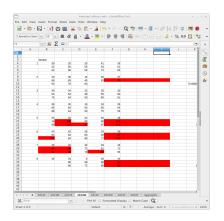
Fall 2012; in week 6, some groups went over



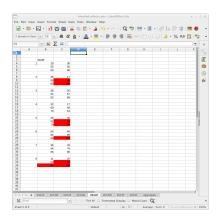
Winter 2013



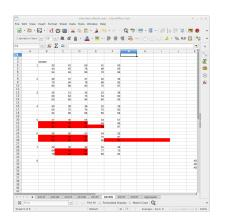
Fall 2013; beginning of online quizzes



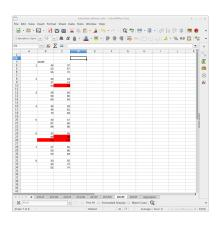
Winter 2014



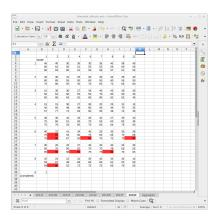
Fall 2014



Winter 2015



Fall 2015; change to  $2^{nd}$  year course



#### Fall 2016